## **Budget Update: VTVLC & HSCP**

Jess DeCarolis, Division Director Student Pathways, Agency of Education 2/17/2021



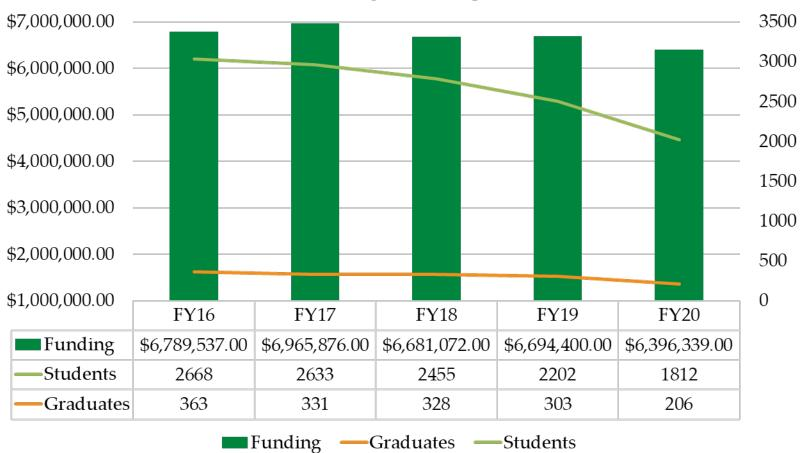
### FY20 Budget Book - Trends

	FY 2018	FY2019	FY2020	19-20
	Actuals	Budget	Gov Rec	Change
Education Fund				
GRANTS				
1 HS Completion for LEAs	3,029,058	3,916,000	3,916,000	-
2 Dual Enrollment	509,224	740,000	1,700,000	960,000
3 Early College*	2,614,591	1,904,000	2,148,000	244,000
4 Vermont Academy of Science**	-	450,000	450,000	-
5 Secondary School Reform	184,491	200,000	200,000	-
6 Dual Enrollment VT Virtual	100,000	100,000	100,000	-
7 Dual Enrollment VT VSAC	30,000	36,000	36,000	-
TOTAL EDUCATION FUND	6,467,364	7,346,000	8,550,000	1,204,000



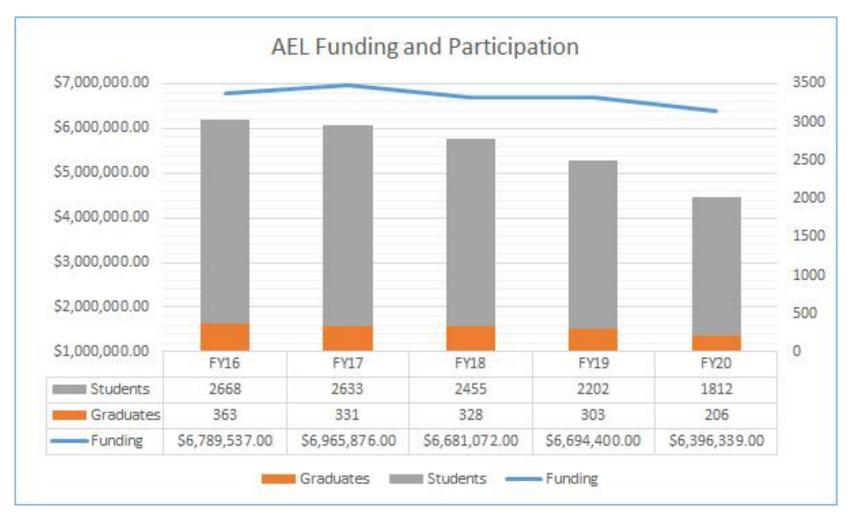
# Adult Education and Literacy: 5-year scan Funding and Participation

**AEL Funding and Participation** 





# Adult Education and Literacy: 5-year scan Funding and Participation (Cont'd.)





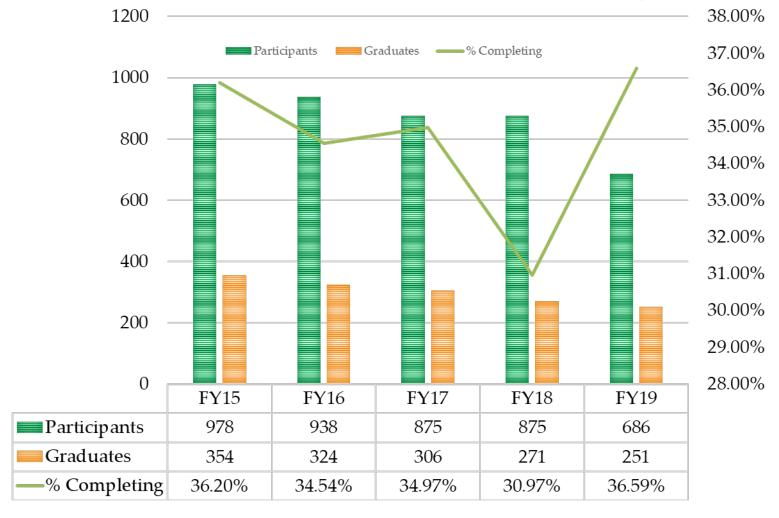
### **High School Completion Program: 5-year scan**

	Participants	Reimbursements	
FY16	938	\$3,664,632.00	
FY17	875	\$3,423,253.00	
FY18	876	\$2,894,196.00	
FY19	685	\$2,505,803.00	
FY20	469	\$1,624,872.00	



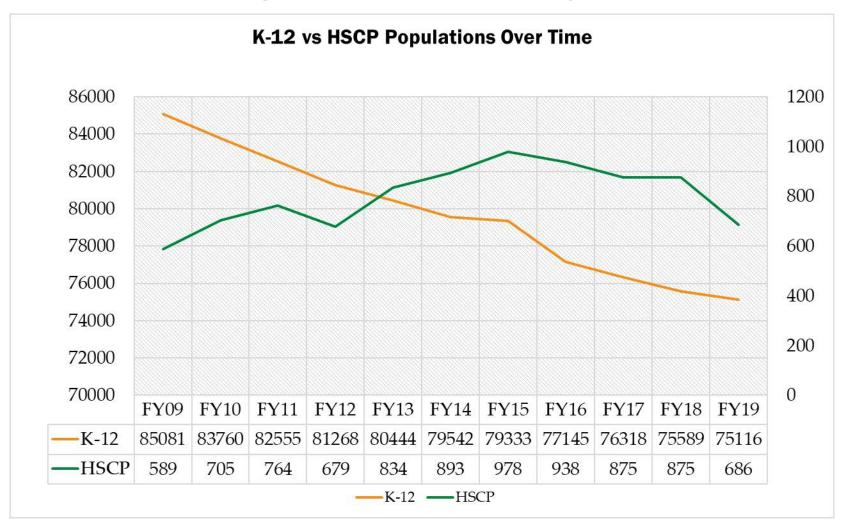
#### **High School Completion Program: 5-year scan**

#### **Participants, Graduates and % Completing**



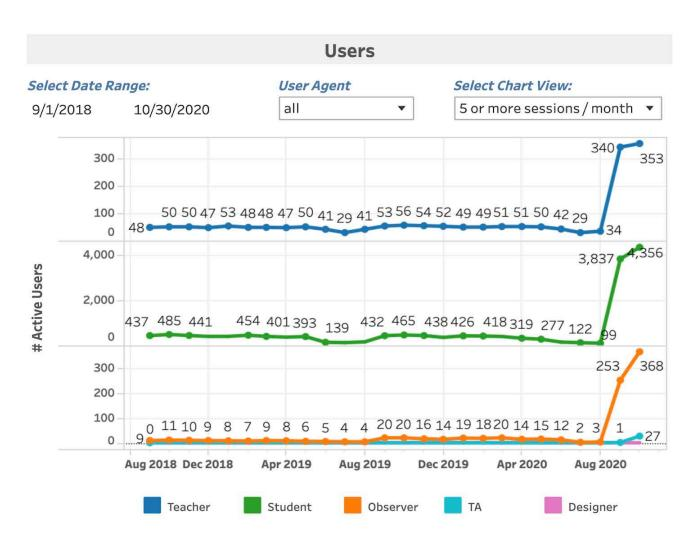


#### **Declining Enrollment: 10-year scan**



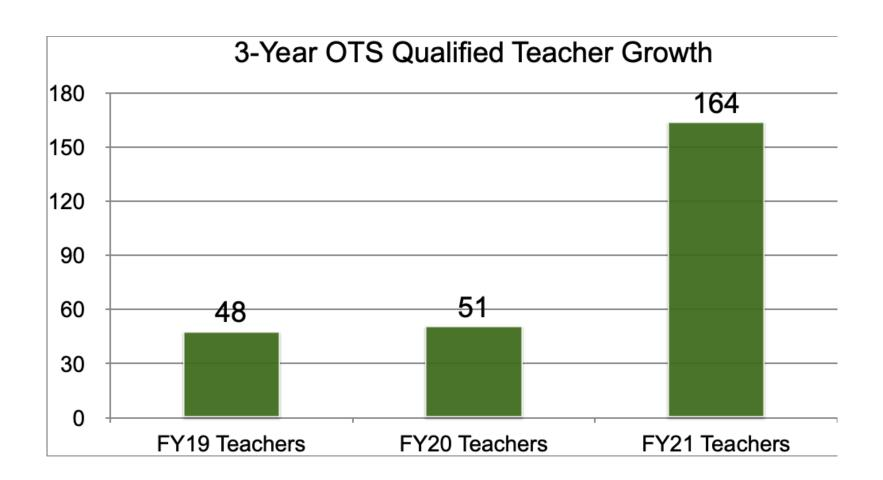


#### **Vermont Virtual Learning Cooperative (VTVLC)**





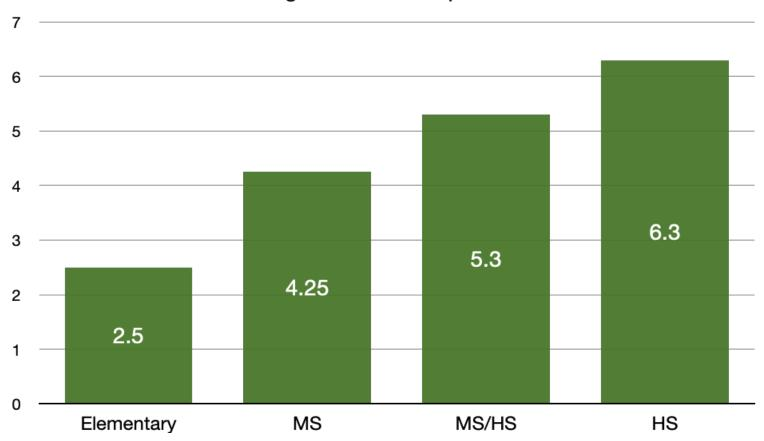
### **VTVLC: Qualified Teachers**





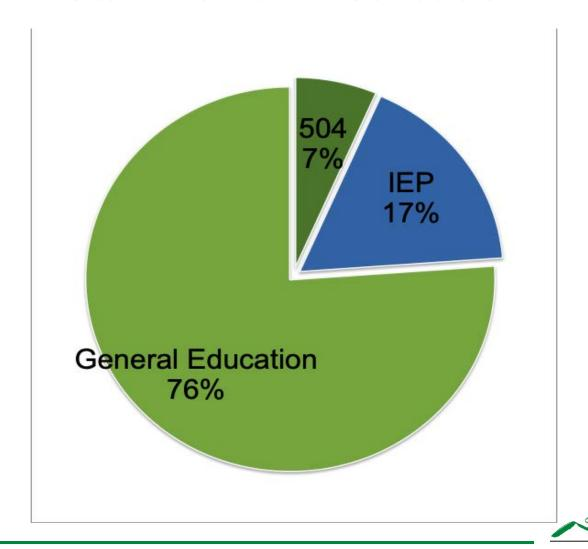
# VTVLC's Collaborative School Option Districts per Teacher

Average # of Districts per Teacher





## VTVLC's Collaborative School Option Student Plan Distribution



AGENCY OF EDUCATION

## VTVLC's Collaborative School Option Student Satisfaction

On a scale of 1-5, where 1 is very poor and 5 is very good, how would you rate your teachers in VTVLC's CSO Virtual Academy?

333 responses

